

Creating grand entrances for beautiful homes





A beautiful entrance to your home will make a strong statement about your individual taste and set the tone for the rest of your property. Whether warm and welcoming or stylish and modern, the right door will transform your home and add instant aesthetic appeal.


A new door from the Castle Collection creates an instant and memorable impression as visitors enter your home, while you benefit from lower energy bills and enhanced security for complete peace of mind. When you choose to invest in replacement doors, make sure you choose a Castle Collection door.

What our customers say:



Mr & Mrs Williams

"We still can't believe the difference our door has made to our home. It looks beautiful and really stands out from the others in our neighbourhood."



Mr Archer

"The fact that I'll never have to paint it and yet it will still look good for years was one of the main reasons I chose my new composite door."



Miss Ballinger

"My door has the traditional look of wood, but it's maintenance-free and packed full of the security features I wanted."



John & Sadie Marsh

"We couldn't be happier with our new composite front door. The colour is amazing and it feels really sturdy compared to our old door."

Enter your castle with a grand entrance



Enhance the beauty of your home with an exterior door that combines the aesthetics of timber with all the benefits of modern materials. Great, long-lasting looks and a reassuring 'clunk' when you close the door tells you immediately that not all doors are the same.





Made with you in mind

Made from glass reinforced polymer (GRP), our composite doors provide class-leading security and insulation standards, in a made-to-measure package that's virtually maintenance-free and as tough as nails.

With a vast range of styles, glazing options and design details to choose from, you can personalise your door completely - and once fitted, it will look sensational for years to come.

Good looks that last mean composite doors require no rubbing down, painting or varnishing and they won't swell, warp or rot, whatever the weather. They're also highly resistant to dents and scratches, so they'll look every bit as good in 5 or even 10 years'

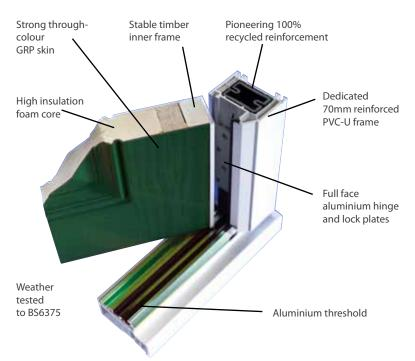






BS 8529/PAS24

Door construction



Make sure you're safe and secure

We want you to relax in the knowledge that choosing our composite doors means you have specified the best security possible for your home.


The reassuring 'clunk' when you shut the door tells you we mean business. Our Kitemarked hardware assures quality and a testing regime that simulates all forms of attack, including methods such as crow bar, sledge hammer and credit card, and guarantees deterrent over many years to come. Multipoint hooked door locks secure the door firmly and fast - top, middle and bottom - and specialist anti-bump cylinders will put off even the most determined unwelcome visitor to your home.

Tested to comply with the Security Standard PAS 24, the security we provide is positively recognised by leading British insurance companies.

Secured by Design Official Police Security Initiative Secured by design option available Anti-Bump, Anti-Pick, Anti-Drill, Anti-Snap, Anti-Extraction.

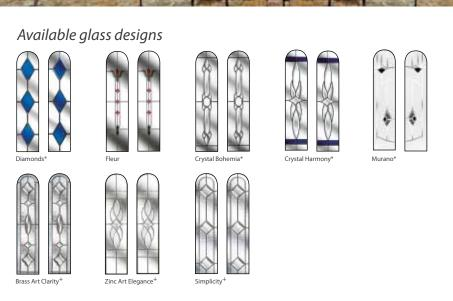
It's time to choose your door





Arundel door

2 panel 2 arch featured here in Green with Murano glass and Gold hardware Sidescreens add that special touch Sidescreens complement your door and give wider entrances a grander feel, allowing more light into your home.

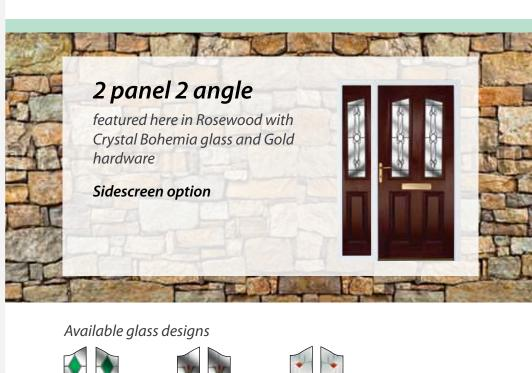


Frame Colour

External Door Colour



Beaumaris door





Carisbrooke door

Dartmouth door




















Edinburgh door



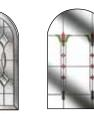
2 panel 1 arch featured here in Blue with Brass Art Clarity glass and Chrome hardware

Available glass designs



















External Door Colour





Frame Colour (white inside)



Fraser door






Available glass designs



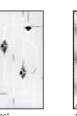














External Door Colour (white inside)







Glenbuchat door

Harlech door














14

Ingmire door

Johnstone door



























External Door Colour











Available glass designs












External Door Colour

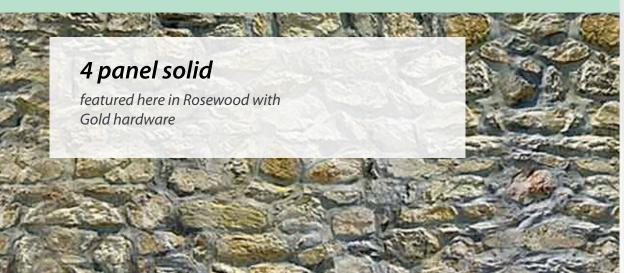




Manorbier door

Newark door















8

Orford door

Pembroke door






















External Door Colour

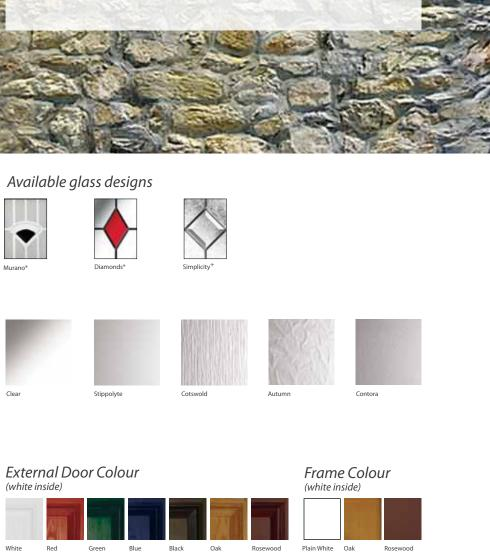


Knaresborough door

Lindisfarne door











Frame Colour

Quatford door

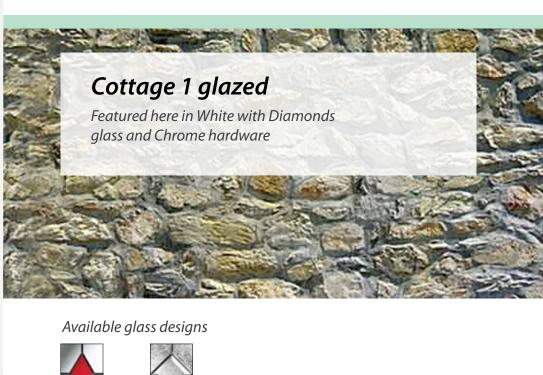
Ravenscraig door














 24


Stirling door

Stable door





Available glass designs













External Door Colour



Frame Colour (white inside)







Stable door configurations







Hardware options







External door colour









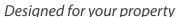


Fire door

Specifications








Our fire doors have been designed for all types of properties, whether they are flats, shared entrances or multiple-entrance homes where Building Regulations stipulate a FD30S fire doorset is required. Some key benefits include:

- ✓ Virtually maintenance free and long lasting.
- ✓ Made from UV colour stable GRP that will not crack, fade, peel or flake.
- will not dent.
- ✓ 10-year guarantee.

External Door Colour



Frame Colour



- ✓ Resistant to warping, twisting or bowing and
- ✓ Secure and durable.



PAS24 Door Locks

These are "wrap around" faceplate locks in white or brown. The lock is 2 hooks, latch and deadbolt, lever/lever or split spindle within the same case. It has achieved PAS24 with Profile 22 profile and hardware specification. The keeps are adjustable for compression.

Door Handles

These are available in "Resista" PVD Brass and Chrome. All are available in lever/lever or lever pad. Our products are subject to continuous improvement and occasionally we may need to change hardware specification without prior notification. This will not affect the overall door specification.

Anti-Bump Cylinder

Fitted as standard, this anti manipulation cylinders available in Brass or Nickel. To accompany this, a cylinder guard is used to prevent any unauthorised removal or snapping.

Aluminium Threshold

This has been specifically designed to suit the Profile 22 70mm Composite Door Outer frame. It is cut to size and fitted in from the inside of the outer frame using profile specific connectors (open in only). It is available in silver or gold anodised.

BS EN ISO 9001

BS EN ISO 14001

Additional Ancillaries

To complement this range of hardware we have a suite of letter plates, knockers and numerals to match the PVD Brass and Chrome hardware.

Additional Information

All Prices subject to VAT at the prevailing rate.

All doors are available in White as standard with colour options available to specific doors at no additional cost. Please refer to individual door designs for colour range options.

Standard lead-times will be approximately five to seven working days.

Choosing a Stippolyte or Cotswold backing glass will improve your lead-time.

Please note the following backing glass will be an additional lead-time. Chantilly, Digital, Everglade, Florielle, Mayflower, Oak, Pelerine and Warwick.

Additional premium on Rosewood and Oak. Internal foil colours are available upon request.

- * Colour options available on these glass designs.
- + No backing glass available triple-glazed unit.

Total Glass reserves the right to change specification.

Hardware

Environment

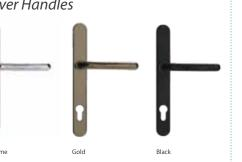
Choose a door that's as individual as you are

With our composite doors comes the opportunity to customise your door to exactly the style you want through the specification of hardware.

From spy holes to hinges, letter plates to numerals, and let's not forget the knockers - we offer a chance for you to truly personalise your new door.

Glass adds personality to your door whilst colour, style and finish ensure the ability to complement and enhance any home. With 168 options on style and finish and hundreds more hardware and glass combinations we're confident you'll find the door you want.













Accessories





Colour Options







Doing your bit for the environment - and your pocket

We're sure our composite door is a product you'll warm to, especially as it provides up to six times more thermal insulation than a traditional timber door.

Independent testing shows you can expect a composite door to last for up to 35 years – typically longer than any other type of external entrance door with significantly lower maintenance costs than more traditional solutions.

Door Type	Expected Life (Years)	Maintenance
Softwood Door	25	Paint, 5 Years
Hardwood Door	35	Paint, 5 Years
Steel Composite Door	30	Wipe Clean
PVC Composite Door	25	Wipe Clean
GRP Composite Door	35	Wipe Clean
PVC Panel Door	20	Wipe Clean
	8 6	

(Information from HAPM (Housing Association Provident Mutual) and BRE (Building Research Establishment))



Stable Door image @ 2005-2012 Distinction Doors Ltd $^{\infty}$. Glass pattern names are the trade mark of Pilkington plc. The images are reproduced and the @ copyright of Pilkington plc.

All the information in this brochure is provided for guidance only and is given in good faith, but without warranty or guarantee of any kind, whether implied or expressed. All colours are a visual representation only. Please ask for samples if you would like to see accurate swatches. Please note all colours are provided with a white internal face and frame with the exception of Antique Oak and Rosewood which are available with a white or matching internal face and wood effect frame. As it is company policy to continually improve products, methods and materials, changes of specification may be made from time to time without prior notice. Slight variations in colour may occur due to the handcrafted nature of the product or the limitations of the printing process. This statement does not affect your statutory rights. © Total Glass - Ref PRO13248